

### SUBMITTAL DATA SKU: D1036-D-WF-NFPA-PRO-DRD

**36" PRE-ENGINEERED RANGE HOOD** 

### **BASE MODEL: D1036-D-WF-NFPA-PRO**

Job Name:	Date:	Mark:
Reference:	Unit Location:	Prepared By:
Engineer:	Contractor:	Approval:
Expected Job Date:	Notes:	
MODEL FAN OPTIONS Integral Fans: ☐ F - Recirculating ☐ R - Rear ☐ Top Discharging External Fans: ☐ FBO - Fan by SELECT OPTIONAL ACCESSORIES ☐ ADA: ADA Fan/Light Control	5 5	
CC: Custom Color – (Stainless Standard)	_	v: 10p Cover ke-Up Air Control Module
TANK-TEST: Test Tank		
MPK: Manual Pull Station		
<del>_</del>	RANGE FUEL SOURCE DISCONNECT OPTIONS (CHECK APPROPRIATE RECEPTACLE)	
G: 3/4" NPT Natural Gas (DED Needed if	,	lement (Includes 3/4" NPT Natural Gas and Electric) -
to be Controlled on a Gas Range)		50R, 220VAC O 5-20R, 120VAC
E: Electric -	DRD: Dual F	·
O 14-50R, 220VAC O 6-20R, 220 O 10-50R, 220VAC O 5-20R, 120V O 5-15R, 120VAC		20R, 220VAC O 5-15R, 120VAC O 5-20R, 120VAC
ELECTRIC NEMA (RECEPTACLE) OPTIONS		
	G G G G O-50R 6-20R 5-15F C 50AMP 220VAC 20AMP 120VAC 18	

#### Contact factory for any special circumstances

#### **REQUIREMENTS**

#### **Hood shall:**

- Be D1000 Series by DENLAR Fire Protection
- Be wall mounted so that the bottom of the mounting bracket sits 30" to 36" above the range
- Be of stainless-steel construction (#18 & #20 GA, polished 304) with no sharp edges and brushed finish
- Have factory installed fire suppression system
- Have 280° F degree fusible link (36") which will activate the mechanical fire suppression system
- Have wet chemical extinguishing agent: Low PH Amerex
   660 (pressurized potassium citrate / potassium acetate mix)
- Have centrifugal fan with air delivery

- Be ETL listed, tested to UL300A standard
- Fan motor shall be permanently lubricated and meet UL507 standard
- Include a power disconnect for gas and/or electric appliances, deactivated at suppression system discharge
- Automatically disconnect range element once a certain preset temperature is reached or under particular predefined events or conditions
- Unit shall have multiple alarm contacts pre-installed (local, remote and trouble alarms) and an audible buzzer
- Lighting shall be LED bulb















### **BASE MODEL: D1036-D-WF-NFPA-PRO**



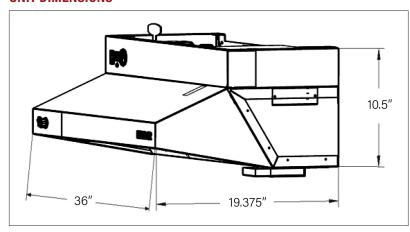
#### **GENERAL FEATURES**

- ETL/CSA listed
- 304 Brushed Stainless Steel
- Fail-Safe mechanical actuation
- Two step pre-suppression
- Plenum nozzle
- Main power switch and reset switch
- Service switch

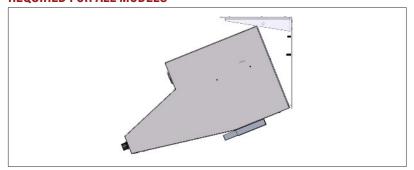
- Pressure switch
- Pressure gauge
- Temperature switches
- Hard wired fuel source disconnect
- Dry alarm contacts
- On board diagnostics
- Status LED

- Trouble signal
- Service key
- Audible buzzer (90db)
- LED bulb
- Grease baffle with drip tray
- Integrated ADA light and fan controls through ClockBox Pro

#### **UNIT DIMENSIONS**



#### **REQUIRED FOR ALL MODELS**



The main unit requires clearance to tilt to a 45° degree angle for maintenance purposes.

#### **SPECIFICATIONS**

Compliance  UL300A, NSF, UL507, NFPA101, and ADA compliant  Weight  56.8 lbs  Min / Max Install Height Above Top of Residentail Range / Cook Top  Voltage  120 AC  Phase  1  Hz  60 Hz  Amps  Circuit Breaker Size  15-20 Amps  Operating Current  3.7 Amps  Fan Operating Current  0.25 to 0.5 Amps  Input Wiring  Power Cord  Output Operating Current  14/2 MC Wire  Fan Type  Wall Mounted, (Fan is External)  MOCP  15 Amps  Duct Type  See Local Codes  Fire Control  Programmable Logic Controller  Tank Type  1300 mL  Suppression Agent  Low pH Wet Chemical Amerex 660  No. of Nozzles / Spray  Protection Device / Limit  3 Globe Links / 280° F		
Min / Max Install Height Above Top of Residentail Range / Cook Top  Voltage  120 AC  Phase  1  Hz  60 Hz  Amps  4 Amps  Circuit Breaker Size  15-20 Amps  Operating Current  3.7 Amps  Fan Operating Current  0.25 to 0.5 Amps  Input Wiring  Power Cord  Output Operating Current  14/2 MC Wire  Fan Type  Wall Mounted, (Fan is External)  MOCP  15 Amps  Duct Type  See Local Codes  Fire Control  Programmable Logic Controller  Tank Type  Tank Pressure  102+-8% Psi  Tank Volume  Suppression Agent  No. of Nozzles / Spray  4 / 60 Degree Conical	Compliance	
Above Top of Residentail Range / Cook Top  Voltage 120 AC  Phase 1  Hz 60 Hz  Amps 4 Amps  Circuit Breaker Size 15-20 Amps  Operating Current 3.7 Amps  Fan Operating Current 0.25 to 0.5 Amps  Input Wiring Power Cord  Output Wiring Power Cord  Output Wiring 14/2 MC Wire  Fan Type Wall Mounted, (Fan is External)  MOCP 15 Amps  Duct Type See Local Codes  Fire Control Programmable Logic Controller  Tank Type Stainless Steel  Tank Pressure 102+-8% Psi  Tank Volume 1300 mL  Suppression Agent Low pH Wet Chemical Amerex 660  No. of Nozzles / Spray 4 / 60 Degree Conical	Weight	56.8 lbs
Phase 1  Hz 60 Hz  Amps 4 Amps  Circuit Breaker Size 15-20 Amps  Operating Current 3.7 Amps  Fan Operating Current 0.25 to 0.5 Amps  Input Operating Current 14/2 MC Wire  Fan Type Wall Mounted, (Fan is External)  MOCP 15 Amps  Duct Type See Local Codes  Fire Control Programmable Logic Controller  Tank Type Stainless Steel  Tank Pressure 102+-8% Psi  Tank Volume 1300 mL  Suppression Agent Low pH Wet Chemical Amerex 660  No. of Nozzles / Spray 4 / 60 Degree Conical	Above Top of Residentail	30" - 36"
Hz 60 Hz  Amps 4 Amps  Circuit Breaker Size 15-20 Amps  Operating Current 3.7 Amps  Fan Operating Current 0.25 to 0.5 Amps  Input Operating Current 0.25 to 0.5 Amps  Input Wiring Power Cord  Output Wiring 14/2 MC Wire  Fan Type Wall Mounted, (Fan is External)  MOCP 15 Amps  Duct Type See Local Codes  Fire Control Programmable Logic Controller  Tank Type Stainless Steel  Tank Pressure 102+-8% Psi  Tank Volume 1300 mL  Suppression Agent Low pH Wet Chemical Amerex 660  No. of Nozzles / Spray 4 / 60 Degree Conical	Voltage	120 AC
Amps 4 Amps Circuit Breaker Size 15-20 Amps Operating Current 3.7 Amps Fan Operating Current 0.25 to 0.5 Amps Input Wiring Power Cord Output Wiring 14/2 MC Wire Fan Type Wall Mounted, (Fan is External) MOCP 15 Amps Duct Type See Local Codes Fire Control Programmable Logic Controller Tank Type Stainless Steel Tank Pressure 102+-8% Psi Tank Volume 1300 mL Suppression Agent Low pH Wet Chemical Amerex 660 No. of Nozzles / Spray 4 / 60 Degree Conical	Phase	1
Circuit Breaker Size 15-20 Amps  Operating Current 3.7 Amps  Fan Operating Current 0.25 to 0.5 Amps  Input Output Operating Current 0.25 to 0.5 Amps  Input Wiring Power Cord  Output Wiring 14/2 MC Wire  Fan Type Wall Mounted, (Fan is External)  MOCP 15 Amps  Duct Type See Local Codes  Fire Control Programmable Logic Controller  Tank Type Stainless Steel  Tank Pressure 102+-8% Psi  Tank Volume 1300 mL  Suppression Agent Low pH Wet Chemical Amerex 660  No. of Nozzles / Spray 4 / 60 Degree Conical	Hz	60 Hz
Operating Current 3.7 Amps  Fan Operating Current 3.1 Amps  Output Operating Current 0.25 to 0.5 Amps  Input Wiring Power Cord  Output Wiring 14/2 MC Wire  Fan Type Wall Mounted, (Fan is External)  MOCP 15 Amps  Duct Type See Local Codes  Fire Control Programmable Logic Controller  Tank Type Stainless Steel  Tank Pressure 102+-8% Psi  Tank Volume 1300 mL  Suppression Agent Low pH Wet Chemical Amerex 660  No. of Nozzles / Spray 4 / 60 Degree Conical	Amps	4 Amps
Fan Operating Current Output Operating Current Output Operating Current Output Wiring Power Cord Output Wiring 14/2 MC Wire Fan Type Wall Mounted, (Fan is External) MOCP 15 Amps Duct Type See Local Codes Fire Control Programmable Logic Controller Tank Type Stainless Steel Tank Pressure 102+-8% Psi Tank Volume 1300 mL Suppression Agent No. of Nozzles / Spray 4 / 60 Degree Conical	Circuit Breaker Size	15-20 Amps
Output Operating Current Input Wiring Power Cord Output Wiring 14/2 MC Wire Fan Type Wall Mounted, (Fan is External) MOCP 15 Amps Duct Type See Local Codes Fire Control Programmable Logic Controller Tank Type Stainless Steel Tank Pressure 102+-8% Psi Tank Volume 1300 mL Suppression Agent No. of Nozzles / Spray 4 / 60 Degree Conical	Operating Current	3.7 Amps
Input Wiring Power Cord  Output Wiring 14/2 MC Wire  Fan Type Wall Mounted, (Fan is External)  MOCP 15 Amps  Duct Type See Local Codes  Fire Control Programmable Logic Controller  Tank Type Stainless Steel  Tank Pressure 102+-8% Psi  Tank Volume 1300 mL  Suppression Agent Low pH Wet Chemical Amerex 660  No. of Nozzles / Spray 4 / 60 Degree Conical	Fan Operating Current	3.1 Amps
Output Wiring 14/2 MC Wire  Fan Type Wall Mounted, (Fan is External)  MOCP 15 Amps  Duct Type See Local Codes  Fire Control Programmable Logic Controller  Tank Type Stainless Steel  Tank Pressure 102+-8% Psi  Tank Volume 1300 mL  Suppression Agent Low pH Wet Chemical Amerex 660  No. of Nozzles / Spray 4 / 60 Degree Conical	Output Operating Current	0.25 to 0.5 Amps
Fan Type Wall Mounted, (Fan is External)  MOCP 15 Amps  Duct Type See Local Codes  Fire Control Programmable Logic Controller  Tank Type Stainless Steel  Tank Pressure 102+-8% Psi  Tank Volume 1300 mL  Suppression Agent Low pH Wet Chemical Amerex 660  No. of Nozzles / Spray 4 / 60 Degree Conical	Input Wiring	Power Cord
MOCP 15 Amps  Duct Type See Local Codes  Fire Control Programmable Logic Controller  Tank Type Stainless Steel  Tank Pressure 102+-8% Psi  Tank Volume 1300 mL  Suppression Agent Low pH Wet Chemical Amerex 660  No. of Nozzles / Spray 4 / 60 Degree Conical	Output Wiring	14/2 MC Wire
Duct Type See Local Codes  Fire Control Programmable Logic Controller  Tank Type Stainless Steel  Tank Pressure 102+-8% Psi  Tank Volume 1300 mL  Suppression Agent Low pH Wet Chemical Amerex 660  No. of Nozzles / Spray 4 / 60 Degree Conical	Fan Type	Wall Mounted, (Fan is External)
Fire Control Programmable Logic Controller  Tank Type Stainless Steel  Tank Pressure 102+-8% Psi  Tank Volume 1300 mL  Suppression Agent Low pH Wet Chemical Amerex 660  No. of Nozzles / Spray 4 / 60 Degree Conical	MOCP	15 Amps
Tank Type Stainless Steel  Tank Pressure 102+-8% Psi  Tank Volume 1300 mL  Suppression Agent Low pH Wet Chemical Amerex 660  No. of Nozzles / Spray 4 / 60 Degree Conical	Duct Type	See Local Codes
Tank Pressure 102+-8% Psi Tank Volume 1300 mL Suppression Agent Low pH Wet Chemical Amerex 660 No. of Nozzles / Spray 4 / 60 Degree Conical	Fire Control	Programmable Logic Controller
Tank Volume 1300 mL Suppression Agent Low pH Wet Chemical Amerex 660 No. of Nozzles / Spray 4 / 60 Degree Conical	Tank Type	Stainless Steel
Suppression Agent Low pH Wet Chemical Amerex 660  No. of Nozzles / Spray 4 / 60 Degree Conical	Tank Pressure	102+-8% Psi
No. of Nozzles / Spray 4 / 60 Degree Conical	Tank Volume	1300 mL
	Suppression Agent	Low pH Wet Chemical Amerex 660
Protection Device / Limit 3 Globe Links / 280° F	No. of Nozzles / Spray	4 / 60 Degree Conical
	Protection Device / Limit	3 Globe Links / 280° F









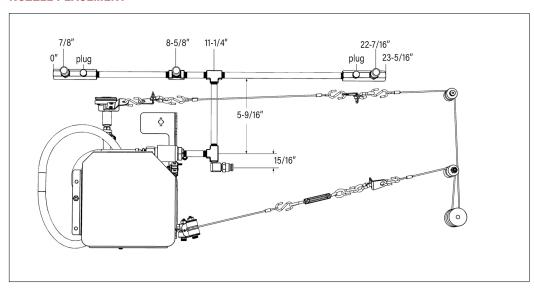




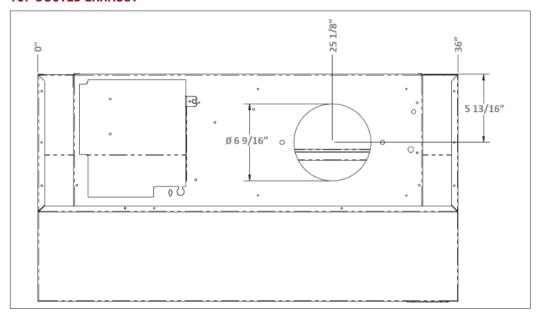


### **BASE MODEL: D1036-D-WF-NFPA-PRO**

#### **NOZZLE PLACEMENT**



#### **TOP DUCTED EXHAUST**







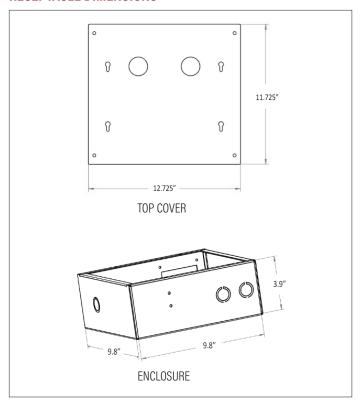






# **DUAL RECEPTACLE POWER SOURCE DISCONNECT: -DRD (D1000)**

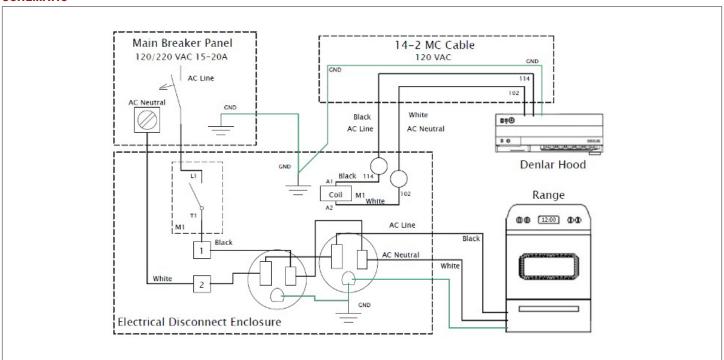
#### RECEPTACLE DIMENSIONS



#### **SPECIFICATIONS**

Models	-DRD 6-20 -DRD 5-20 -		-DRD 5-15
NEMA	6-20R	5-20R	5-15R
Output Volts	220 AC	120 AC	120 AC
Output Current	20 Amps	20 Amps	15 Amps
Coil Voltage	120 AC		
Phase	1		
Material	Galvenized		
Frequency	60 Hz		
Fuse	0.5 Amps		
Fuse Type	5 X 20mm cartridge		
Operating Current	0.25 Amps		

#### **SCHEMATIC**

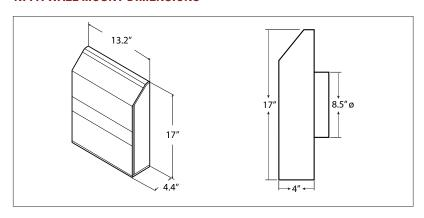






# FAN: -D-WF-NFPA (PRO) 36"

#### NFPA WALL MOUNT DIMENSIONS

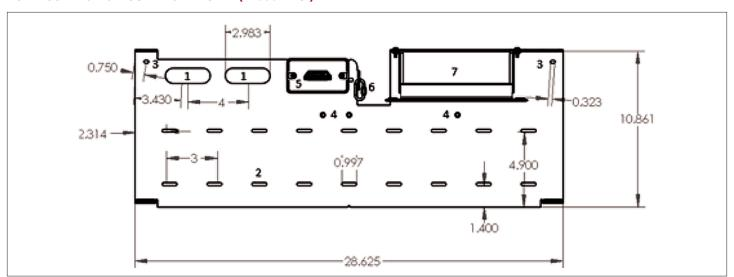


	D1000-BPSI Layout
1	Cut-outs for Wire Entry
2	Mounting Holes
3	Top Mounting Holes
4	1/4-20 Studs for Securing Hoods to D1000-BPSI
5	Handy box for Power In and Power Out
6	Quick Link Safety Cable Holder
7	Collar to Attach Duct Work (7" Dia. X 1" Height) (A Minimum of 6" length of 7" Dia. Duct is required before connecting an Increaser/Adapter)

#### **SPECIFICATIONS**

Style	Wall Mount
Туре	External Wall Ducted
Weight	20.5 lbs
Operating Current	3.1 Amps
Voltage	120 AC
Phase	1
Frequency	60 Hz
CFM + -2.5% (Low-High)	172 - 522
Pressure (In Water)	-0.100.66
dBA (Low-High)	60 - 75
Hood Outlet (Length-Height)	7 in (Dia)
Duct	35 ft
Fan Inlet	8.5 in (Dia)
Fan Outlet	12 in x 3 in
Control	Electronic Control Module (ECM)
Speeds	Variable

#### **TOP DISCHARGING MOUNTING BRACKET (D1000-BPSI)**

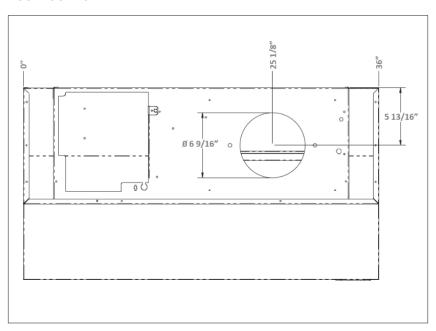




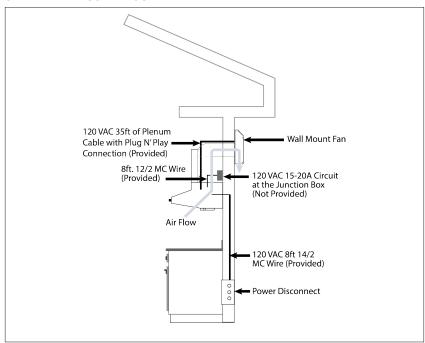


# FAN: -D-WF-NFPA (PRO) 36"

#### **DUCT LOCATION**



#### **SAMPLE EXHAUST LAYOUT**







## **CLOCKBOX PRO™: -CLBX-PRO**



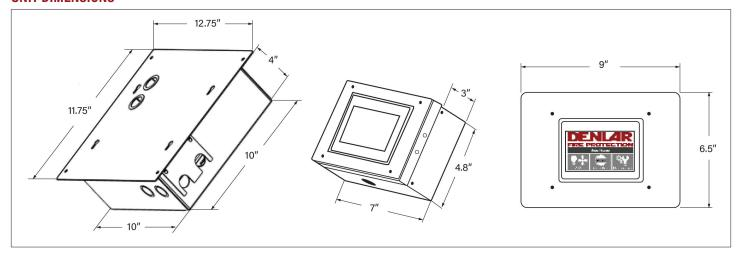
#### **SPECIFICATIONS**

Mounting	Surface Mount or Flush Mount
Weight	18 lbs
Voltage	120 VAC
Phase	1
Frequency	60 Hz
Breaker Size (Amps)	15 A
Operating Current (Amps)	0.1 A
Fuse (Amps)	1 A
Output Current Maximum (Amps)	10 A
Touch Screen Voltage	24 DC
Conduit	25 ft 16 mm Flexible ENT Conduit

#### **FEATURES**

Two Hou	Password Protected	Adjustable Time	Change Password	ADA Compatible	Language Selection	Input/Output To A Monitoring Station/ Alarm System	Interacts with Hood	Displays User Instructions	Displays Hood Faults	Locks Out if There is a Fault with the Hood
Υ	Υ	Υ	Υ	Υ	Υ	Υ	Υ	Υ	Υ	Υ

#### **UNIT DIMENSIONS**

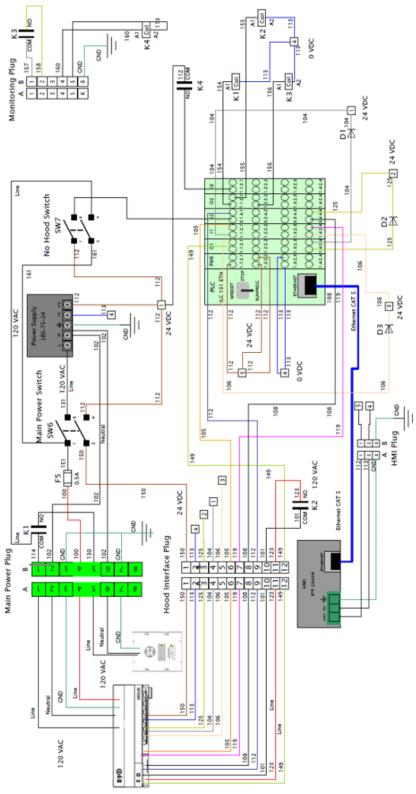






### **CLOCKBOX PRO™: -CLBX-PRO**

#### **SCHEMATIC**

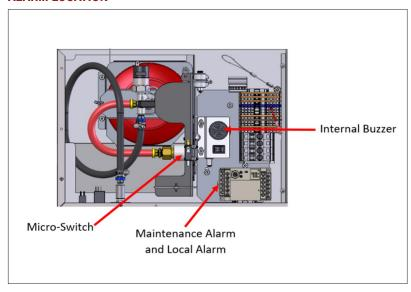






### **ALARM: INTEGRATED TO D1000**

#### **ALARM LOCATION**



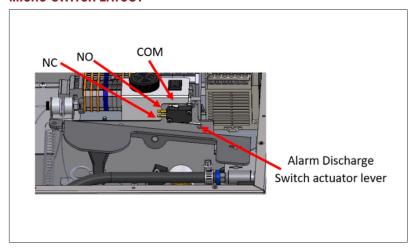
#### **INTERNAL BUZZER SPECIFICATIONS**

Туре	Audible
Decibels	90
Location	Top center of main unit
Activates upon	Tank discharge hose disconnected, low pressure in tank, or high temp fault (190° F at hood)

#### **MAINTENANCE ALARM SPECIFICATIONS**

Туре	Dry Contact
Type of Contacts	Com / NO
Contact Amperage	5 Amps
Location	PLC contacts C0 and Y0
Activates upon	Tank discharge hose disconnected, low pressure in tank, or high temp fault (190° F at hood)

#### **MICRO-SWITCH LAYOUT**



#### **LOCAL ALARM SPECIFICATIONS**

Туре	Dry Contact
Type of Contacts	Com / NO
Contact Amperage	5 Amps
Location	PLC contacts C1 and Y1
Activates upon	Low pressure in tank, and high temp fault (190° F at hood)

#### **MICRO-SWITCH SPECIFICATIONS**

Туре	Dry Contact
Type of Contacts	Com / NO / NC
Contact Amperage	15 Amps
Location	Above tank actuation paddle
Activates upon	Mechanical discharge of the tank



### **MANUAL PULL STATION: -MPK (D1000)**

#### THE D1000-MPK COMES EQUIPPED WITH THE FOLLOWING



1x Enclosure 4" x 1.5" Octagon Metal Box



1x Manual Pull Station Face Plate



1x 1/2" ENT **Conduit Connector** 



3x 90 Degree Corner Pulleys

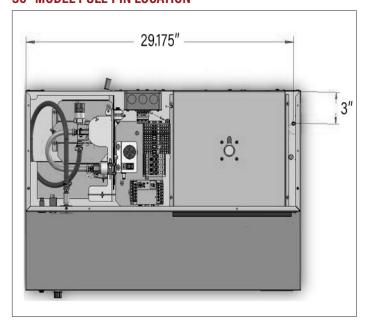


1x 25' Stainless-Steel Cable with Clevis Pin

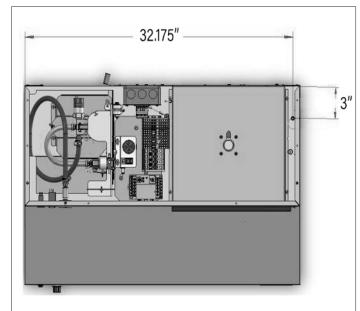
### the Manual Pull Station Face Plate. The D1000-MPK is provided with 25 feet Stainless-Steel Cable and with three 90 Degree Corner Pulleys. It is required to have 7-10 inches extra Stainless-Steel Cable at the Pull Station Box.

The Manual Pull Station (D1000-MPK) is designed to discharge the D1000 Model when a user pulls the tab from

#### 30" MODEL PULL-PIN LOCATION



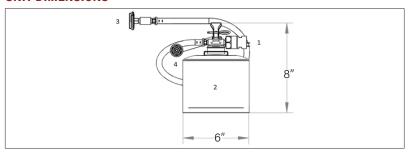
#### **36" MODEL PULL-PIN LOCATION**





## **SUPPRESSION TANK: -TANK-FC/SA (D1000)**

#### **UNIT DIMENSIONS**

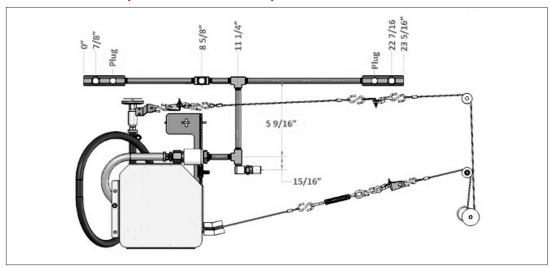


1	Tank is Equipped with a Pressure Switch which opens on discharge.
2	Tank is of Stainless Steel Construction.
3	Visual Pressure Gauge.
4	Discharge Hose with Quick Connect fitting attached.

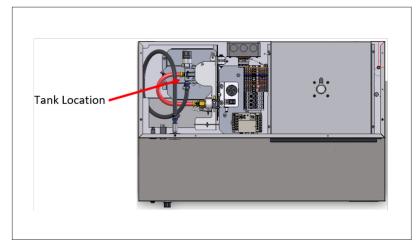
#### **FC SPECIFICATIONS**

Туре	Self Contained Fire Suppression System
Compliance	UL-1995
Mounting Configuration	Integral to the hood
Weight	9.4 lbs
Vessel	Stainless Steel
Chemical Type	Amerex 660
Volume	1300 mL
Chemical Weight	2.2 lbs
Pressure (PSI) +-8%	102 PSI
Height	8 in
Width	6 in

#### **NOZZLE PLACEMENT (PRE-INSTALLED IN HOOD)**



#### **TANK LOCATION**



#### **SA SPECIFICATIONS**

Туре	Self Contained Fire Suppression System
Compliance	UL-1995
Mounting Configuration	Integral to the hood
Weight	9.4 lbs
Vessel	Stainless Steel
Chemical Type	Amerex 660
Volume	1300 mL
Chemical Weight	2.2 lbs
Pressure (PSI) +-8%	Charge to 102 PSI on site
Height	8 in
Width	6 in

