

SUBMITTAL DATA SKU: D1030-F-NFPA-G

30" PRE-ENGINEERED RANGE HOOD

BASE MODEL: D1030-F-NFPA

Job Name:	Da	te:	Mark:
Reference:	Unit Location:		Prepared By:
Engineer:	Contractor:		Approval:
Expected Job Date:	No	tes:	
MODEL FAN OPTIONS Integral Fans: ☑ F - Recirculating ☐ R - Rear D Top Discharging External Fans: ☐ FBO - Fan by SELECT OPTIONAL ACCESSORIES ☐ ADA: ADA Fan/Light Control ☑ CLBX: ClockBox ☐ CC: Custom Color - (Stainless Standard) ☐ TANK-TEST: Test Tank RANGE FUEL SOURCE DISCONNECT OPTIO	Others Module IF - In	MPK: Manual Pu MACM: Make-Up STROBE: Horn a PD4X: Power Dis	ll Station o Air Control Module nd Light Strobe Alarm
G: 3/4" NPT Natural Gas (DED Needed if	•	•	nt (includes 3/4" NPT Natural Gas and Electric) -
to be Controlled on a Gas Range)	,	_	220VAC O 5-20R, 120VAC
E: Electric -		☐ DRD: Dual Recep	otacle -
O 14-50R, 220VAC O 6-20R, 220 O 10-50R, 220VAC O 5-20R, 120 O 5-15R, 120VAC ELECTRIC NEMA (RECEPTACLE) OPTIONS		O 6-20R, 2	220VAC O 5-15R, 120VAC O 5-20R, 120VAC
14-50R 10 220VAC 50AMP 220VA	0-50R 6-20F C 50AMP 220VAC 2		5-20R P. 120VAC 20AMP

Contact factory for any special circumstances

REQUIREMENTS

Hood shall:

- Be D1000 Series by DENLAR Fire Protection
- Be wall mounted so that the bottom of the mounting bracket sits 24" to 30" above the range
- Be of stainless-steel construction (#18 & #20 GA, polished 304) with no sharp edges and brushed finish
- Have factory installed fire suppression system
- Have 212° F degree fusible link (30") which will activate the mechanical fire suppression system
- Have wet chemical extinguishing agent: Low PH Amerex
 660 (pressurized potassium citrate / potassium acetate mix)
- Have centrifugal fan with air delivery

- Be ETL listed, tested to UL300A standard
- Fan motor shall be permanently lubricated and meet UL507 standard
- Include a power disconnect for gas and/or electric appliances, deactivated at suppression system discharge
- Automatically disconnect range element once a certain preset temperature is reached or under particular predefined events or conditions
- Unit shall have multiple alarm contacts pre-installed (local, remote and trouble alarms) and an audible buzzer
- Lighting shall be by LED bulb















BASE MODEL: D1030-F-NFPA



GENERAL FEATURES

- ETL/CSA listed
- 304 Brushed Stainless Steel
- Fail-Safe mechanical actuation
- Two step pre-suppression
- Plenum nozzle
- Main power switch and reset switch
- Service switch

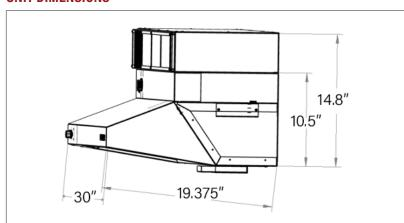
- Pressure switch
- Pressure gauge
- Temperature switches
- Hard wired fuel source disconnect
- Dry alarm contacts
- On board diagnostics
- Status LED

- Trouble signal
- Service key
- Audible buzzer (90db)
- LED bulb

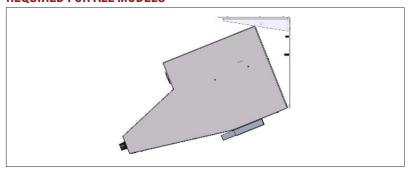
SPECIFICATIONS

■ Grease baffle with drip tray

UNIT DIMENSIONS



REQUIRED FOR ALL MODELS



The main unit requires clearance to tilt to a 45° degree angle for maintenance purposes

Compliance	UL300A, NSF, UL507, and NFPA101 compliant	
Weight	75 lbs	
Mounting Configuration	Wall	
Min / Max Install Height Above Top of Residentail Range / Cook Top	24" - 30"	
Voltage	120 AC	
Phase	1	
Hz	60 Hz	
Amps	4 Amps	
Circuit Breaker Size	15-20 Amps	
Operating Current	3.7 Amps	
Fan Operating Current	3.45 Amps	
Output Operating Current	0.25 to 0.5 Amps	
Input Wiring	Power Cord	
Output Wiring	14/2 MC Wire	
Fan Type	Front Discharging, Recirculating Hood (Fan Is Internal)	
МОСР	15 Amps	
Duct Type	See Local Codes	
Fire Control	Programmable Logic Controller	
Tank Type	Stainless Steel	
Tank Pressure	102+-8% Psi	
Tank Volume	1300 mL	
Suppression Agent	Low pH Wet Chemical Amerex 660	
No. of Nozzles / Spray	5 / 60 Degree Conical	









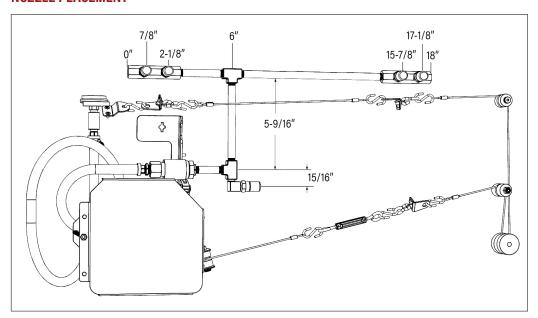






BASE MODEL: D1030-F-NFPA

NOZZLE PLACEMENT









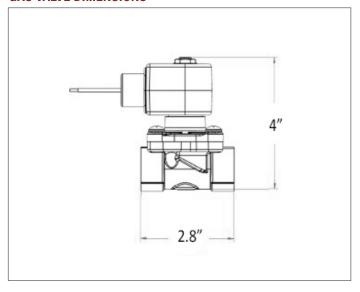






GAS POWER SOURCE DISCONNECT: -G (D1000)

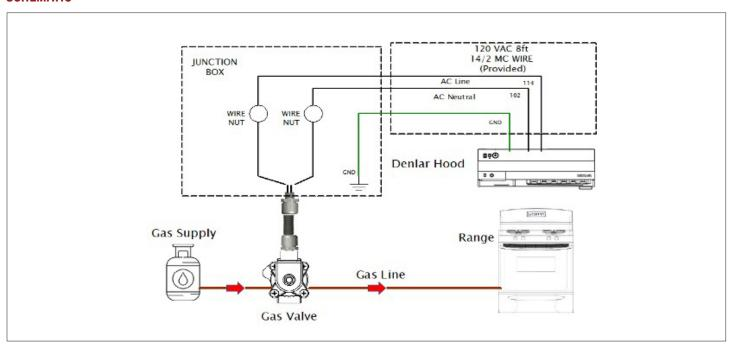
GAS VALVE DIMENSIONS



SPECIFICATIONS

Model	D1000-G
Coil Voltage	120 AC
Phase	1
Frequency	60 Hz
Fuse	0.5 Amps
Operating Current	0.25 Amps
Valve Type	2-way
Function	Normally closed
Actuation Type	Direct lift
Coil Type	½" Npt conduit, 18' leads, class F, NEMA 4X
Body Material	Brass
Seal Material	NBR
Orifice Size	7/16"
Port Size	3/4"
Number Of Ports	2
Port Type	NPT
Media	General purpose for air, liquids, and gases
Min. Pressure Differential	0 PSI
Max. Pressure Differential	100 PSI (AC)
Min. Fluid Temperature	0° F
Max. Fluid Temperature	185° F
Flow Coefficient	5 CV

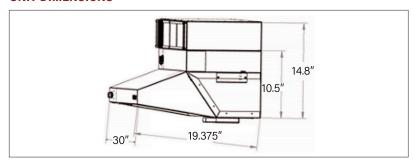
SCHEMATIC



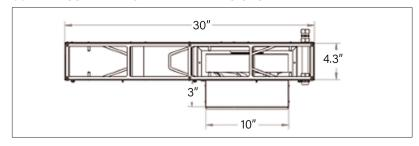


FAN: -F-NFPA (PRO) 30"

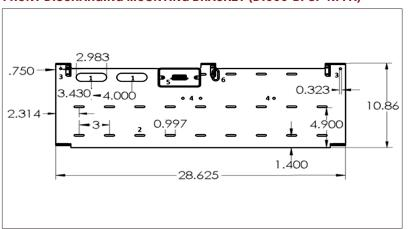
UNIT DIMENSIONS



30" EXHAUST FAN FRONT VIEW DIMENSIONS



FRONT DISCHARGING MOUNTING BRACKET (D1000-BPSF-NFPA)

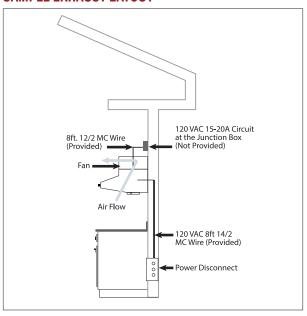


	Back Plate Support Layout
1	Cut-outs for Wire Entry
2	Mounting Holes
3	Top Mounting Holes
4	1/4-20 Studs for Securing Hoods to D1000-BPSF-NFPA
5	Handy box for Power In and Power Out
6	Quick Link Safety Cable Holder

SPECIFICATIONS

Style	Front Discharge
Туре	Integral to Hood
Weight	22 lbs
Operating Current	3.1 Amps
Voltage	120 AC
Phase	1
Frequency	60 Hz
CFM + -2.5% (Low-High)	216 - 514
Pressure (In Water)	-0.261.38
dBA (Low-High)	60 - 84
Hood Outlet (LxH)	30 in x 4 in
Duct	N/A
Fan Inlet	9.8 in x 9.7 in
Fan Outlet	30 in x 4 in
Control	Electronic Control Module (ECM)
Speeds	Variable

SAMPLE EXHAUST LAYOUT





CLOCKBOX™: -CLBX



SPECIFICATIONS

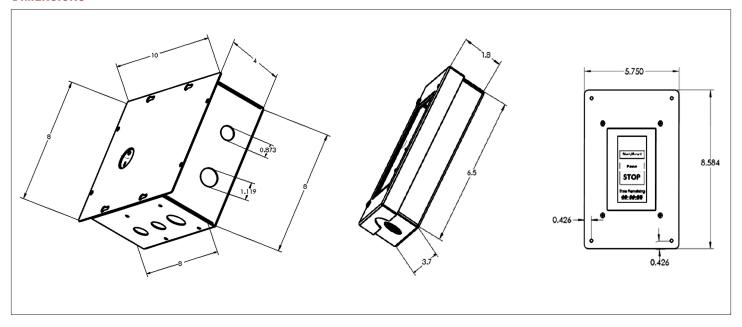
Mounting	Surface Mount or Flush Mount
Weight	14 lbs
Voltage	120 VAC
Phase	1
Frequency	60 Hz
Breaker Size	15 Amps
Operating Current	0.1 Amps
Fuse	0.5 Amps
Touch Screen Voltage	5 DC
Output Current Maximum	2 Amps
Conduit	25 ft 16 mm ENT Conduit

FEATURES

Two Hour Timer	Password Protected	Adjustable Time	Change Password	ADA Compatible	Language Selection	Input/Output To A Monitoring Station/ Alarm System	Interacts with Hood	Displays User Instructions	Displays Hood Faults	Locks Out if There is a Fault with the Hood
Υ	Υ	Υ	Υ	N*	N*	N*	N*	N*	N*	N*

^{*} Available with the ClockBox Pro, information is available in the Accessories Booklet.

DIMENSIONS

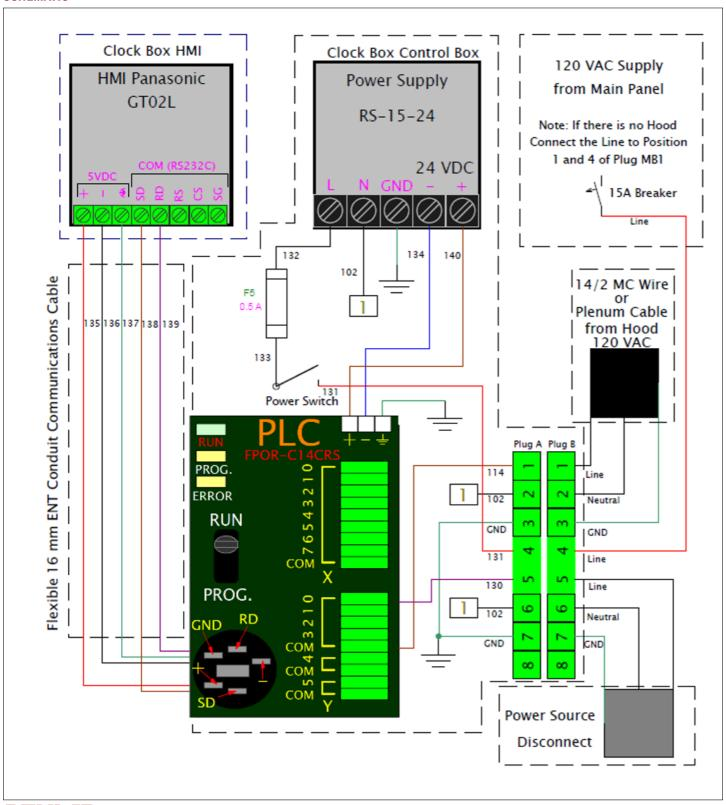






CLOCKBOX™: -CLBX

SCHEMATIC





MANUAL PULL STATION: -MPK (D1000)

THE D1000-MPK COMES EQUIPPED WITH THE FOLLOWING



1x Enclosure 4" x 1.5" Octagon Metal Box



1x Manual Pull Station Face Plate



1x 1/2" ENT **Conduit Connector**



3x 90 Degree Corner Pulleys

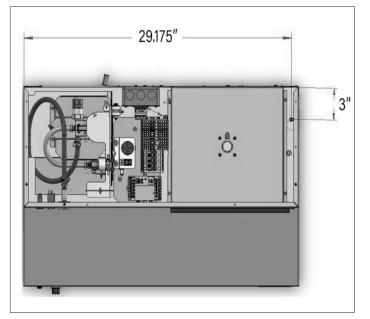


1x 25' Stainless-Steel Cable with Clevis Pin

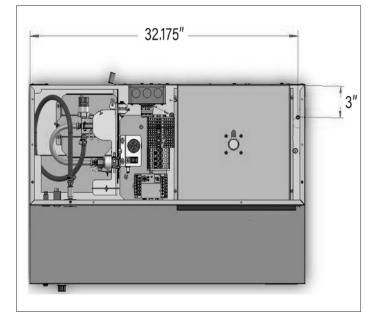
discharge the D1000 Model when a user pulls the tab from the Manual Pull Station Face Plate. The D1000-MPK is provided with 25 feet Stainless-Steel Cable and with three 90 Degree Corner Pulleys. It is required to have 7-10 inches extra Stainless-Steel Cable at the Pull Station Box.

The Manual Pull Station (D1000-MPK) is designed to

30" MODEL PULL-PIN LOCATION



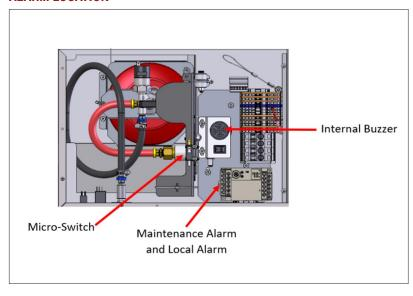
36" MODEL PULL-PIN LOCATION





ALARM: INTEGRATED TO D1000

ALARM LOCATION



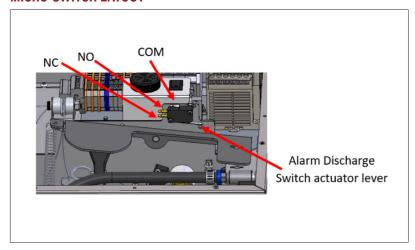
INTERNAL BUZZER SPECIFICATIONS

Туре	Audible
Decibels	90
Location	Top center of main unit
Activates upon	Tank discharge hose disconnected, low pressure in tank, or high temp fault (190° F at hood)

MAINTENANCE ALARM SPECIFICATIONS

Туре	Dry Contact
Type of Contacts	Com / NO
Contact Amperage	5 Amps
Location	PLC contacts C0 and Y0
Activates upon	Tank discharge hose disconnected, low pressure in tank, or high temp fault (190° F at hood)

MICRO-SWITCH LAYOUT



LOCAL ALARM SPECIFICATIONS

Туре	Dry Contact
Type of Contacts	Com / NO
Contact Amperage	5 Amps
Location	PLC contacts C1 and Y1
Activates upon	Low pressure in tank, and high temp fault (190° F at hood)

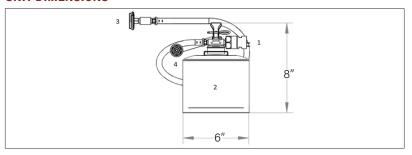
MICRO-SWITCH SPECIFICATIONS

Туре	Dry Contact
Type of Contacts	Com / NO / NC
Contact Amperage	15 Amps
Location	Above tank actuation paddle
Activates upon	Mechanical discharge of the tank



SUPPRESSION TANK: -TANK-FC/SA (D1000)

UNIT DIMENSIONS

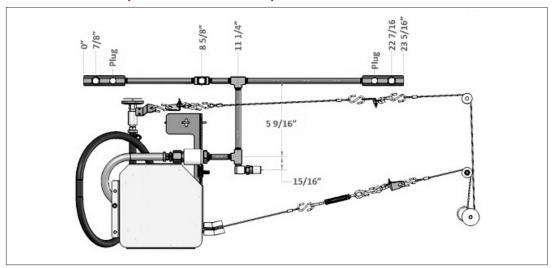


1	Tank is Equipped with a Pressure Switch which opens on discharge.
2	Tank is of Stainless Steel Construction.
3	Visual Pressure Gauge.
4	Discharge Hose with Quick Connect fitting attached.

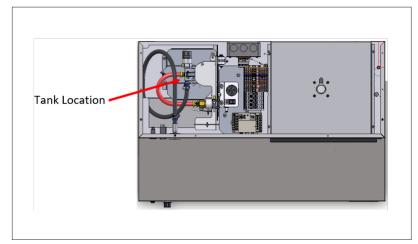
FC SPECIFICATIONS

Туре	Self Contained Fire Suppression System
Compliance	UL-1995
Mounting Configuration	Integral to the hood
Weight	9.4 lbs
Vessel	Stainless Steel
Chemical Type	Amerex 660
Volume	1300 mL
Chemical Weight	2.2 lbs
Pressure (PSI) +-8%	102 PSI
Height	8 in
Width	6 in

NOZZLE PLACEMENT (PRE-INSTALLED IN HOOD)



TANK LOCATION



SA SPECIFICATIONS

Туре	Self Contained Fire Suppression System
Compliance	UL-1995
Mounting Configuration	Integral to the hood
Weight	9.4 lbs
Vessel	Stainless Steel
Chemical Type	Amerex 660
Volume	1300 mL
Chemical Weight	2.2 lbs
Pressure (PSI) +-8%	Charge to 102 PSI on site
Height	8 in
Width	6 in

