DENLAR FIRE PROTECTION

NLAR SUBMITTAL DATA SKU: D1030-D-RF-NFPA-E

30" PRE-ENGINEERED RANGE HOOD

BASE MODEL: D1030-D-RF-NFPA

Job Name:	Date:	Mark:		
Reference:	Unit Location:	Prepared By:		
Engineer:	Contractor:	Approval:		
Expected Job Date:	Notes:			
MODEL FAN OPTIONS Integral Fans: F - Recirculating R - Rear D Top Discharging External Fans: FBO - Fan by		🛛 RF - Roof Mounted Fan 🗌 WF - Wall Mounted Fan		
SELECT OPTIONAL ACCESSORIES ADA: ADA Fan/Light Control CLBX: ClockBox		1030-TC-D: Top Cover IACM: Make-Up Air Control Module		
CC: Custom Color – (Stainless Standard)	Specify Color: S			
MPK: Manual Pull Station RANGE FUEL SOURCE DISCONNECT OPTIC G: 3/4" NPT Natural Gas (DED Needed if	•	ED: Dual Element (includes 3/4" NPT Natural Gas and Electric) -		
to be Controlled on a Gas Range) E: Electric -		O 14-50R, 220VAC O 5-20R, 120VAC RD: Dual Receptacle -		
 0 14-50R, 220VAC 0 6-20R, 220 0 10-50R, 220VAC 0 5-15R, 120VAC ELECTRIC NEMA (RECEPTACLE) OPTIONS 		O 6-20R, 220VAC O 5-15R, 120VAC O 5-20R, 120VAC		
G Y 14-50R 10	G G G G G G G G G G G G G G	G G S-15R S-20R 20VAC 15AMP 120VAC 20AMP		

REQUIREMENTS

Hood shall:

- Be D1000 Series by DENLAR Fire Protection
- Be wall mounted so that the bottom of the mounting bracket sits 24" to 30" above the range
- Be of stainless-steel construction (#18 & #20 GA, polished 304) with no sharp edges and brushed finish
- Have factory installed fire suppression system
- Have 212° F degree fusible link (30") which will activate the mechanical fire suppression system
- Have wet chemical extinguishing agent: Low PH Amerex
 660 (pressurized potassium citrate / potassium acetate mix)
- Have centrifugal fan with air delivery



- Be ETL listed, tested to UL300A standard
- Fan motor shall be permanently lubricated and meet UL507 standard
- Include a power disconnect for gas and/or electric appliances, deactivated at suppression system discharge
- Automatically disconnect range element once a certain preset temperature is reached or under particular predefined events or conditions
- Unit shall have multiple alarm contacts pre-installed (local, remote and trouble alarms) and an audible buzzer
- Lighting shall be by LED bulb





Contact factory for any special circumstances



DL1227A 3/24

FIRE PROTECTION DENLARHOODS.COM

DENLAR FIRE PROTECTION

BASE MODEL: D1030-D-RF-NFPA



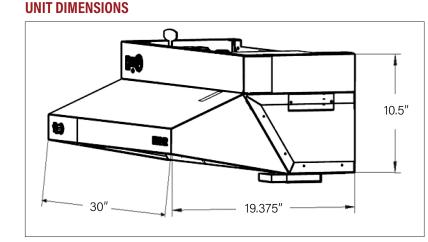
GENERAL FEATURES

- ETL/CSA listed
- 304 Brushed Stainless Steel
- Fail-Safe mechanical actuation
- Two step pre-suppression
- Plenum nozzle
- Main power switch and reset switch
- Service switch

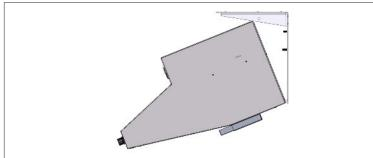
Pressure switch

- Pressure gauge
- Temperature switches
- Hard wired fuel source disconnect
- Dry alarm contacts
- On board diagnostics
- Status LED

- Trouble signal
- Service key
- Audible buzzer (90db)
- LED bulb
- Grease baffle with drip tray



REQUIRED FOR ALL MODELS



The main unit requires clearance to tilt to a 45° degree angle for maintenance purposes





Compliance	UL300A, NSF, UL507, and NFPA101 compliant
Weight	53.4 lbs
Mounting Configuration	Wall
Min / Max Install Height Above Top of Residentail Range / Cook Top	24" - 30"
Voltage	120 AC
Phase	1
Hz	60 Hz
Amps	6.3 Amps
Circuit Breaker Size	15-20 Amps
Operating Current	5.6 Amps
Fan Operating Current	4.4 Amps
Output Operating Current	0.25 to 0.5 Amps
Input Wiring	Power Cord
Output Wiring	14/2 MC Wire
Fan Type	Roof Mounted Fan (Fan is External)
MOCP	15 Amps
Duct Type	See Local Codes
Fire Control	Programmable Logic Controller
Tank Type	Stainless Steel
Tank Pressure	102+-8% Psi
Tank Volume	1300 mL
Suppression Agent	Low pH Wet Chemical Amerex 660
No. of Nozzles / Spray	5 / 60 Degree Conical
Protection Device / Limit	3 Globe Links / 212° F



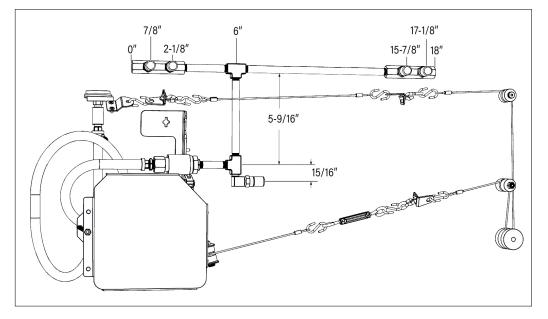




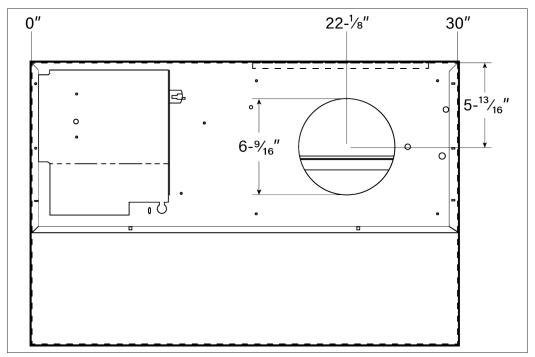


BASE MODEL: D1030-D-RF-NFPA

NOZZLE PLACEMENT



TOP DUCTED EXHAUST



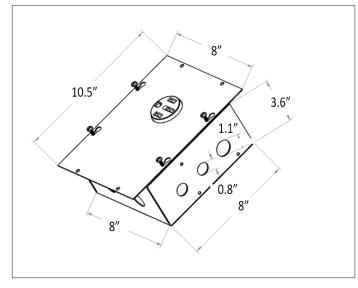






ELECTRIC STOVE POWER SOURCE DISCONNECT: -E (D1000)

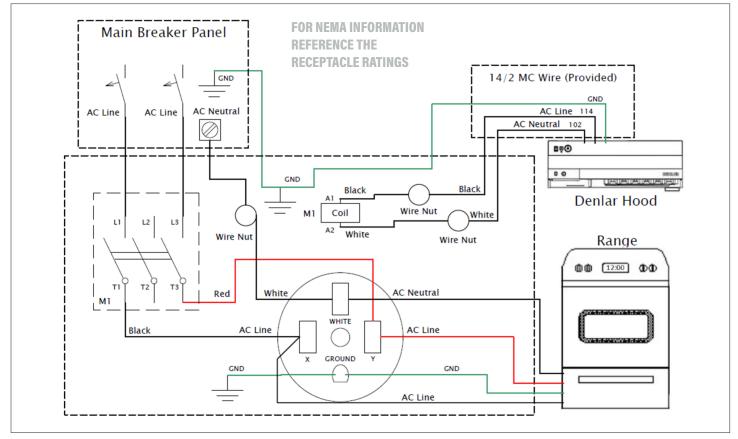
ELECTRIC RECEPTACLE DIMENSIONS



SPECIFICATIONS

Models	-E-220 14-50	-E-220 10-50	-E 220 6-20	-E-120 5-20	-E-120 5-15
Weight	5.4 lbs.				
NEMA	14-50R	10-50R	6-20R	5-20R	5-15R
Output Volts	220 AC	220 AC	220 AC	120 AC	120 AC
Output Current	50 Amps	50 Amps	20 Amps	20 Amps	15 Amps
Coil Voltage	120				
Phase	1				
Frequency	60 Hz				
Fuse	0.5 Amps				
Fuse Type		5 X 20mm Cartridge			
Operating Current		0.25 Amps			
Material	Galvanized				
Mounting Type	Surface or flush mount See local codes				
Mounting Height					

SCHEMATIC

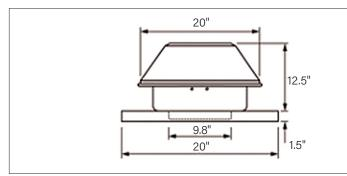






FAN: -D-RF-NFPA (PRO) 30"

NFPA ROOF MOUNT DIMENSIONS



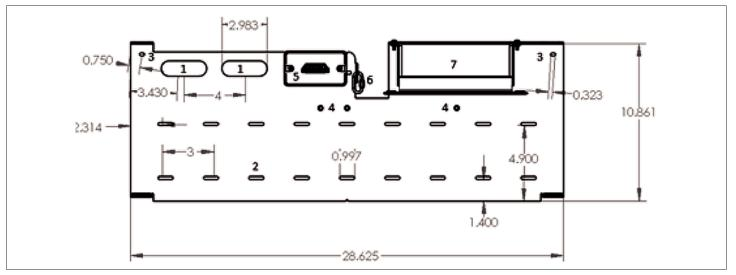
	D1000-BPSI Layout
1	Cut-outs for Wire Entry
2	Mounting Holes
3	Top Mounting Holes
4	1/4-20 Studs for Securing Hoods to D1000-BPSI
5	Handy box for Power In and Power Out
6	Quick Link Safety Cable Holder
	Collar to Attach Duct Work (7" Dia, X 1" Height) (A Minimum

Collar to Attach Duct Work (/* Dia. X i* Height) (A Minimum of 6" length of 7" Dia. Duct is required before connecting an Increaser/Adapter)

TOP DISCHARGING MOUNTING BRACKET (D1000-BPSI)

SPECIFICATIONS

Style	Roof Mount
Туре	Roof w/ Curb Adapter (without physical curb)
Weight	35 lbs
Operating Current	5 Amps
Voltage	120 AC
Phase	1
Frequency	60 Hz
CFM + -2.5% (Low-High)	326 - 548
Pressure (In Water)	-0.391.09
dBA (Low-High)	63 - 75
Hood Outlet (Length-Height)	7 in (Dia)
Duct	50 ft
Fan Inlet	9 % in (Dia)
Fan Outlet	20 in (Dia)
Control	Electronic Control Module (ECM)
Speeds	Variable

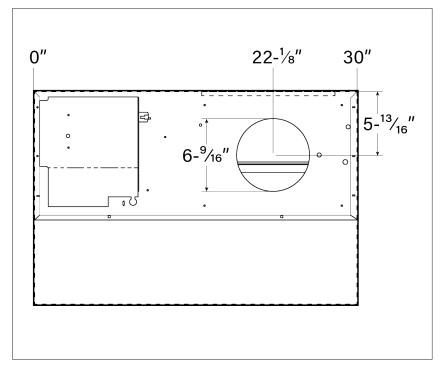




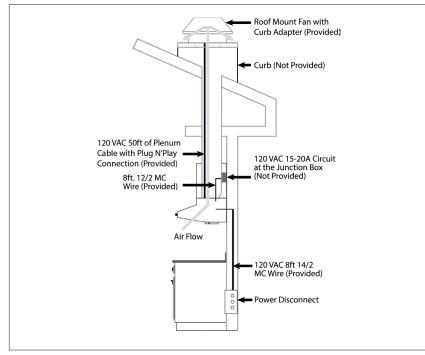
DENLAR FIRE PROTECTION

FAN: -D-RF-NFPA (PRO) 30"

DUCT LOCATION



SAMPLE EXHAUST LAYOUT







CLOCKBOX[™]: -CLBX



SPECIFICATIONS

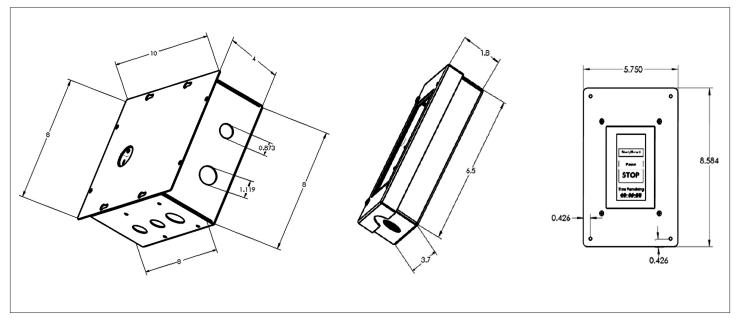
Mounting	Surface Mount or Flush Mount
Weight	14 lbs
Voltage	120 VAC
Phase	1
Frequency	60 Hz
Breaker Size	15 Amps
Operating Current	0.1 Amps
Fuse	0.5 Amps
Touch Screen Voltage	5 DC
Output Current Maximum	2 Amps
Conduit	25 ft 16 mm ENT Conduit

FEATURES

Two Hour Timer	Password Protected	Adjustable Time	Change Password	ADA Compatible	Language Selection	Input/Output To A Monitoring Station/ Alarm System	Interacts with Hood	Displays User Instructions	Displays Hood Faults	Locks Out if There is a Fault with the Hood
Y	Y	Y	Y	N*	N*	N*	N*	N*	N*	N*

* Available with the ClockBox Pro, information is available in the Accessories Booklet.

DIMENSIONS

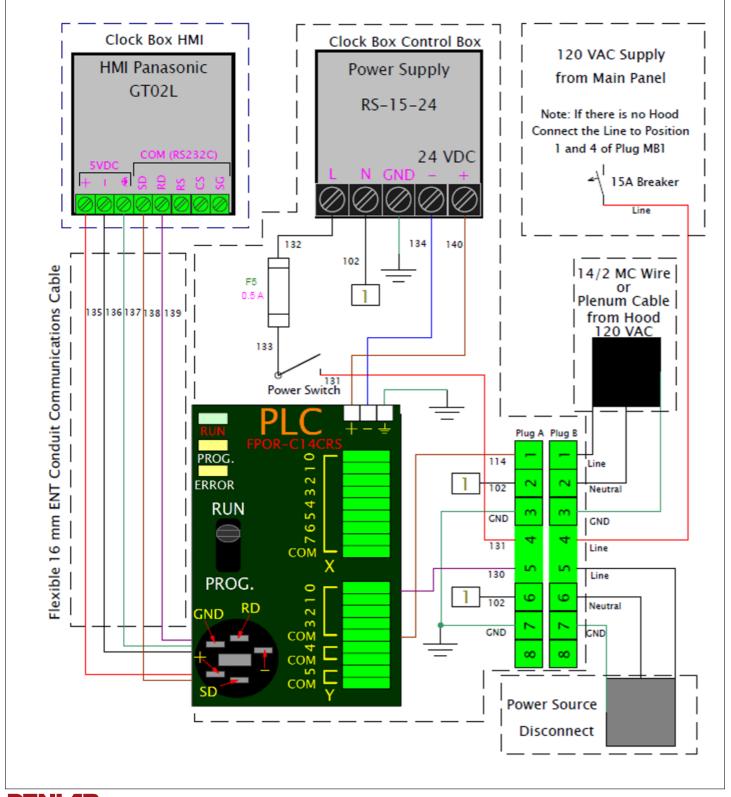






CLOCKBOX[™]: -CLBX

SCHEMATIC





MANUAL PULL STATION: -MPK (D1000)

THE D1000-MPK COMES EQUIPPED WITH THE FOLLOWING





1x Enclosure 4" x 1.5" Octagon Metal Box



3x 90 Degree **Corner Pulleys**

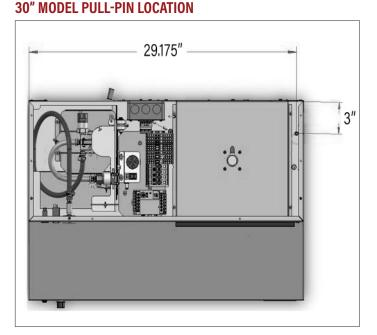
1x 25' Stainless-Steel

Cable with Clevis Pin



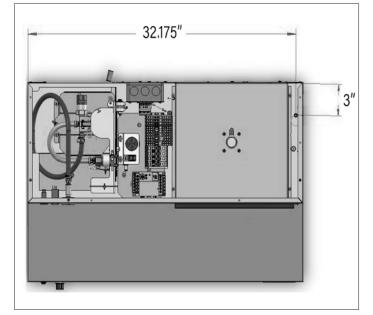


1x 1/2" ENT Conduit Connector





36" MODEL PULL-PIN LOCATION

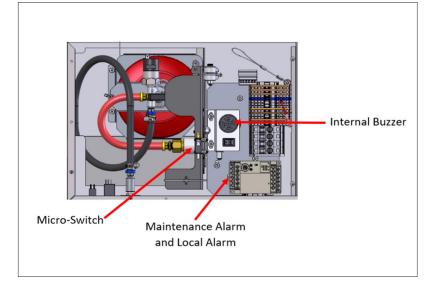


The Manual Pull Station (D1000-MPK) is designed to discharge the D1000 Model when a user pulls the tab from the Manual Pull Station Face Plate. The D1000-MPK is provided with 25 feet Stainless-Steel Cable and with three 90 Degree Corner Pulleys. It is required to have 7-10 inches extra Stainless-Steel Cable at the Pull Station Box.



ALARM: INTEGRATED TO D1000

ALARM LOCATION



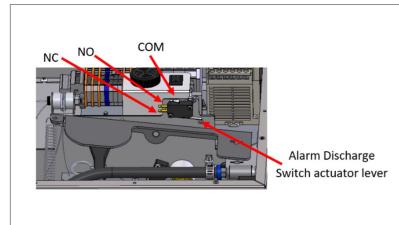
INTERNAL BUZZER SPECIFICATIONS

Туре	Audible
Decibels	90
Location	Top center of main unit
Activates upon	Tank discharge hose disconnected, low pressure in tank, or high temp fault (190° F at hood)

MAINTENANCE ALARM SPECIFICATIONS

Туре	Dry Contact
Type of Contacts	Com / NO
Contact Amperage	5 Amps
Location	PLC contacts C0 and Y0
Activates upon	Tank discharge hose disconnected, low pressure in tank, or high temp fault (190° F at hood)

MICRO-SWITCH LAYOUT



LOCAL ALARM SPECIFICATIONS

Туре	Dry Contact
Type of Contacts	Com / NO
Contact Amperage	5 Amps
Location	PLC contacts C1 and Y1
Activates upon	Low pressure in tank, and high temp fault (190° F at hood)

MICRO-SWITCH SPECIFICATIONS

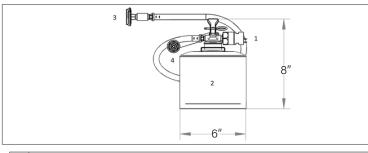
Туре	Dry Contact
Type of Contacts	Com / NO / NC
Contact Amperage	15 Amps
Location	Above tank actuation paddle
Activates upon	Mechanical discharge of the tank





SUPPRESSION TANK: -TANK-FC/SA (D1000)

UNIT DIMENSIONS

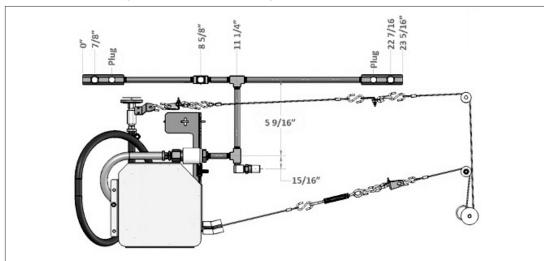


	1	Tank is Equipped with a Pressure Switch which opens on discharge.	
	2	Tank is of Stainless Steel Construction.	
	3	Visual Pressure Gauge.	
ſ	4	Discharge Hose with Quick Connect fitting attached.	

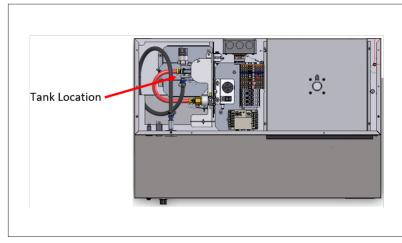
NOZZLE PLACEMENT (PRE-INSTALLED IN HOOD)

FC SPECIFICATIONS

Туре	Self Contained Fire Suppression System
Compliance	UL-1995
Mounting Configuration	Integral to the hood
Weight	9.4 lbs
Vessel	Stainless Steel
Chemical Type	Amerex 660
Volume	1300 mL
Chemical Weight	2.2 lbs
Pressure (PSI) +-8%	102 PSI
Height	8 in
Width	6 in



TANK LOCATION



SA SPECIFICATIONS

Туре	Self Contained Fire Suppression System
Compliance	UL-1995
Mounting Configuration	Integral to the hood
Weight	9.4 lbs
Vessel	Stainless Steel
Chemical Type	Amerex 660
Volume	1300 mL
Chemical Weight	2.2 lbs
Pressure (PSI) +-8%	Charge to 102 PSI on site
Height	8 in
Width	6 in